GLASS & SOLID COMBINATION HALF-DOOR UPRIGHT REACH-IN REFRIGERATOR TOP MOUNT CONDENSING UNIT



EGSWH4





ES Series

Refrigeration System

- Top mounted, self-contained and fully detachable Blizzard R290 condensing unit uses environmentally friendly, EPA-compliant R290 refrigerant with zero (0) Ozone Depletion Potential (ODP) and three (3) Global Warming Potential (GWP). Blizzard R290 is easily replaceable and requires no on-site brazing.
- Electronically commutated (ECM) fan motors achieve rapid cooling with less energy consumption.
- \cdot Full-length air duct and airflow guard ensure optimal cold air circulation.
- \cdot Time-initiated and temperature-terminated auto defrost heater for freezers. Air defrost for refrigerators.
- · Large capacity, corrosion-resistant condenser and evaporator coils.
- Self-maintaining, energy-efficient condensate drain pan requires no external drains or electric heaters.
- \cdot High performance, auto-reverse condenser fan motor supports compressor ventilation and condenser coil cleaning.
- · Pressure relief devices allow rapid cabinet re-entry.
- Pre-wired and ready to plug, 115V/60Hz/1Ph, NEMA 5-15P.

Cabinet Construction

· Heavy duty stainless steel interior / exterior with rounded corners for a hazard-free workspace.

- \cdot Open spaced interior with no walls between compartments.
- · Galvanized steel top, bottom and rear.
- $\cdot\,2.5"$ thick high density polyure hane insulation.
- $\cdot\,\mbox{Four 5"}$ swivel casters with locks on front set.

Lighting

 \cdot Shielded LED bar lighting with on/off switch provides bright, high color illumination at lower heat output.

Doors

Low emissivity double glass panes and matte finish aluminum door frames for glass doors.
Heavy duty stainless steel interior / exterior with 2.5" thick high density polyurethane insulation for solid doors.

- · Frame heaters prevent exterior moisture build up.
- · Self-closing with adjustable torsion system for a positive seal.
- Snap-in magnetic door gaskets make cleaning and replacement an easy process.
- Heavy duty, die-cast door handles for glass doors. High strength, recessed door handles for solid doors.
- · Pre-installed door locks keep your items safe from theft.

Shelving

- · Four epoxy coated, steel wire shelves per section.
- · Height adjustable stainless steel clips.

Temperature Control

- Multi-function digital controller with easy to read LED display.
- · Factory preset temperature, 35°F. Temp-set range from 33°F to 54°F.
- \cdot Audible overheat protection alarm for compressor and condenser coil.

Options

- · Additional shelving.
- \cdot 3" swivel casters with locks.
- \cdot 3.5" 6" height-adjustable and interchangeable legs.



Туре	Doors	Capacity Cu. Ft.	Shelves	Refrigerant	HP	Power V-Hz-Ph	Amps	Crated Weight	Exterior Dimensions		
									L	D	Н*
REF	4(H)	55	8	R-290	1/2	115-60-1	5	486 lbs	59"	31.625"	74.25"

(†)Based on evaporating temperature of 23% (-5%C) & condensing temperature of 131% (55%C). () Product capacity is calculated based on standard industry figures. (*) Reference plan view for clarification on caster/unit height. If dimensions and capacity are critical, please contact Everest Refrigeration. Blizzard R290 replacement is at the sole discretion of Everest Refrigeration. Specifications subject to change without notice.

GLASS & SOLID COMBINATION HALF-DOOR UPRIGHT REACH-IN REFRIGERATOR TOP MOUNT CONDENSING UNIT

59 in.

31.625 in.

74.25 in.

486 lbs.

4(H)

_

55

8

_

_

_

-

-

_

-

_

5A

3

9ft

Тор

1/2

1670

R-290

115-60-1

🕩 NEMA 5-15P



EGSWH4

DIMENSIONAL DATA

External Dims.

Crated Weight

Doors/Drawers/Lids

Max Weight Support

STORAGE DATA Net Capacity Cu. Ft. 🖡

Shelves

Barrels

20 oz. Bottles

12 oz. Bottles

of Pans (Top)

of Pans (Drawer)

ELECTRICAL DATA

Full Load Amperage

Feed Wires w/ Ground

REFRIGERATION DATA

12 oz. Cans

8" Mugs

Dividers

Trays

Voltage

Cord Length

Compressor

Refrigerant

Compressor HP

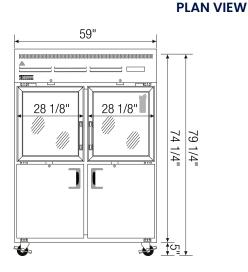
NEMA Plug Type

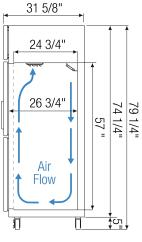
L

D

H*

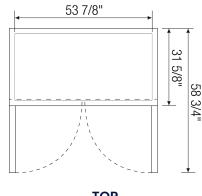
ES Series

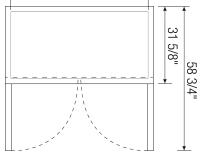












TOP

ACCESSORIES & OPTIONS

- Additional Shelving
- AJL03-00
- CASA3-01
- Contact Everest Refrigeration for more information.
- Interchangeable Leg for Caster (Optional)
- 3" Overall Height Caster Assembly (2) Front (2) Rear

Κ	EY

BTU/HR[†]

D L H FD SD GD	L Lid H Half Door FD Full Door SD Solid Door		R REF F FRZ DUAL DR	Refrigerator Refrigerator Freezer Freezer REF/FRZ Combo Drawer			
KC	A	Elevation	Right	Plan	3D	Back	

(†)Based on evaporating temperature of 23°F (-5°C) & condensing temperature of 131°F (55°C). () Product capacity is calculated based on standard industry figures. (*) Reference plan view for clarification on caster/unit height. If dimensions and capacity are critical, please contact Everest Refrigeration. Blizzard R290 replacement is at the sole discretion of Everest Refrigeration. Specifications subject to change without notic

VER. 8/18/2023